

# IFRS 17/9 GROUP RESULTS 1H 2022 COMPARATIVES

# **KEY MESSAGES**

Group 1H 2022 Operating Result broadly stable under the new accounting standards Life Operating Result higher, unlocking the value of the in-force business 1H 2022 P&C Operating Result reflects specific inflation-related reserve strengthening New Combined Ratio formula with no impact on P&C Operating Result Simplified disclosure with significantly smaller Consolidation Adjustments Shareholders' Equity more stable and € 8 bn higher than under IFRS 4



# IFRS17/9 GROUP KEY FIGURES<sup>1</sup>

- Operating Result decreases to € 2,907 m mainly due to P&C segment, mainly reflecting the inflation reserve strengthening
- Adjusted Net Result at € 1,448 m, neutralizing the impact, net of taxes and minorities, of € -534 m for the profit & loss on assets at FVTPL and € -50 m for hyperinflation effect (IAS 29)
- Adjusted EPS increases to € 0.92
- Net Result at € 864 m, reflecting the negative mark-to-market valuation of asset at FVTPL in the Non Operating Investment Result

#### € million

1H 2022	IFRS 4 / IAS 39 pro-forma	IFRS 17/9	Δ
Operating Result <sup>2</sup>	3,099	2,907	(192)
Adjusted Net Result <sup>3</sup>	1,402	1,448	46
Adjusted EPS³ (€)	0.89	0.92	+0.03
Net Result	1,402	864	(538)
Group Shareholders' Equity	19,078	27,197	8,119



<sup>1. 2022</sup> comparative data may be subject to change following the completion of audit process on 1H23 figures

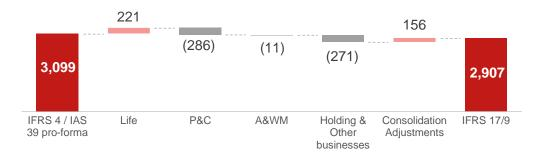
<sup>2.</sup> Starting from 1Q 2023 the bancassurance JVs of Cattolica (Vera and BCC companies) are considered a 'disposal group held for sale' under IFRS 5 and therefore their results are reclassified in the 'Result of discontinued operations'. Consequently, both in IFRS 4 / IAS 39 and IFRS 17/9 the JVs contribution is included in the 'Result of discontinued operations'. The reconciliation between reported IFRS 4 / IAS 39 and the pro-forma figures is provided in the Annex

<sup>3.</sup> Adjusted Net Result and EPS definitions include adjustments for 1) profit or loss on assets at fair value through profit or loss (FVTPL) on non-participating business and shareholders' funds, 2) hyperinflation effect under IAS 29, 3) amortisation of intangibles related to M&A, 4) impact of gains and losses from acquisitions and disposals

# **OPERATING RESULT**

€ million

1H 2022	IFRS 4 / IAS 39 pro-forma	IFRS 17/9	Δ
Life	1,658	1,879	221
P&C	1,284	998	(286)
Asset & Wealth Management	503	491	(11)
Holding & Other businesses	121	(149)	(271)
Consolidation Adjustments	(467)	(311)	156
Operating Result	3,099	2,907	(192)



- Life: higher operating result unlocking the value of in-force and new business
- P&C: lower, mainly reflecting the inflation-related 2022 reserve strengthening, not affecting IFRS 4 numbers
- Asset & Wealth Management: slightly lower, mainly due to lower net realized gains from AFS instruments of Banca Generali
- Holding & Other businesses: fully controlled investment funds (i.e. Lion River, real estate funds) are now reported in lookthrough directly in the segments in which the investments are held
- Less Consolidation Adjustments, due to the look-through reporting of controlled investment funds



# LIFE OPERATING RESULT

€ million

1H 2022	IFRS 4 / IAS 39 pro-forma
Technical margin	3,617
Operating Investment Result	921
Expenses	(2,879)
Life Operating Result	1,658

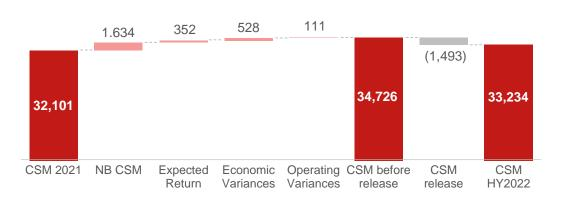
1H 2022	IFRS 17/9
CSM Release	1,493
Risk Adjustment release	76
Loss component	(59)
Experience variance and other technical result	(16)
Other operating income and expenses	(33)
Operating Insurance Service Result	1,461
Operating Investment Result	418
Life Operating Result	1,879
A C C D INTERCATION IEEE CONTRACTOR	004
Δ Operating Result IFRS 17/9 vs IFRS 4 / IAS 39	221

- Different accounting metrics, profit emergence and presentation:
  - Operating Insurance Service Result mainly supported by the CSM release
  - Operating Investment Result mostly coming from current income of portfolios under General Measurement Model and Shareholders' Equity funds



# LIFE CSM ROLL FORWARD





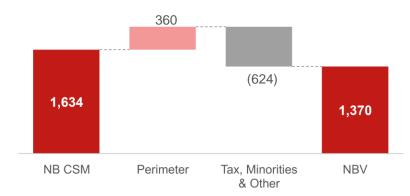
- New Business (NB) CSM refers to the CSM of business issued over the reporting period
- Expected Return includes the unwinding of discount and the contribution of the expected realization of real-world extrareturn over risk-free rates.
- Economic variances (net of expected return) are driven by the sharp increase of interest rates, partially offset by the negative equity performance and the widening of spreads
- Operating variances mainly reflecting minor model changes
- Release of CSM reflects an implied overall release ratio of 4.3% in line with expectations



# LIFE NEW BUSINESS VALUE

#### From New Business CSM to IFRS 17 NBV

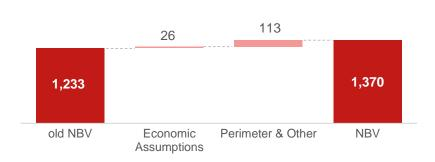
€ million



- IFRS 17 New Business (NB) CSM refers to the CSM of the business issued over first half 2022 and reported in the CSM roll-forward slide
- Perimeter refers to the value of PAA business and investment contracts and look-through profits mainly stemming from funds managed by the Group
- Tax, Minorities & Other mainly refer to the impact of taxation, minorities and extra-group reinsurance

#### From 'old' to IFRS 17 NBV1

€ million



- Compared to the 'old' definition, the IFRS 17 NBV reflects primarily:
  - IFRS 17 economic assumptions instead of Solvency 2 curves
  - The allocation of Funeral business in Spain to the non-life segment and other impacts as the consideration of risk adjustment in place of Cost of Capital & Non-Hedgeable risks and differences in contract boundaries

# **P&C OPERATING RESULT**

€ million

1H 2022	IFRS 4 / IAS 39 pro-forma
Technical Result and Other	675
Investment Result	609
P&C Operating Result	1,284

1H 2022	IFRS 17/9
Operating Insurance Service Result undiscounted	170
Discounting	224
Operating Insurance Service Result	393
Operating Investment Income	623
Insurance finance expenses	(19)
Operating Investment Result	605
P&C Operating Result	998

### Δ Operating Result IFRS 17/9 vs IFRS 4 / IAS 39 (286)

- The **Operating Insurance Service Result** is lower. Leaving aside the discounting element, this reflects primarily the impact of the IFRS 17 'Best estimate' view that unlike IFRS 4 did not benefit from reserve adequacy release and was affected by the inflation-related reserve strengthening
- The Operating Investment Result is slightly lower, mainly due to the unwinding of the Liabilities for Incurred Claims (LIC) at locked-in rates.



## **P&C COMBINED RATIO**

1H 2022	IFRS 4 / IAS 39 <sup>1</sup>	IFRS 17/9
Loss Ratio	63.8%	68.4%
Expense Ratio	28.7%	28.6%
Combined Ratio	92.5%	97.0%

CoR IFRS 4 to IFRS 17 walk	1H 2022
Reported CoR IFRS 4 (IFRS 4 formula)	92.5%
Restatement for formula and expenses	2.4%
Restated CoR IFRS 4 (IFRS 17 formula)	94.9%
CoR impact (a+b)	2.1%
CoR Undiscounted (a)	3.8%
Discounting impact (b)	-1.7%
CoR under IFRS 17	97.0%
CoR undiscounted under IFRS 17	98.7%

- The IFRS17 Combined Ratio has:
  - In the numerator, the sum of the Insurance Service Expenses (Total Incurred Claims and Insurance Expenses), the Other Operating Income and Expenses and the result of Reinsurance held
  - In the denominator, the Insurance Contract Revenues (gross of Reinsurance held)
- Restated CoR IFRS 4: reflects the changes in the formula (move to Gross Revenues and inclusion of Other Expenses) without any impact on the Operating Result
- IFRS 17 CoR stands at 97.0%. The increase is mainly driven by the 2022 inflation-related IFRS 17 reserve strengthening
- IFRS 17 CoR undiscounted (that excludes the discounting effect from claims reserved) stands at 98.7%



# FROM OPERATING RESULT TO NET RESULT

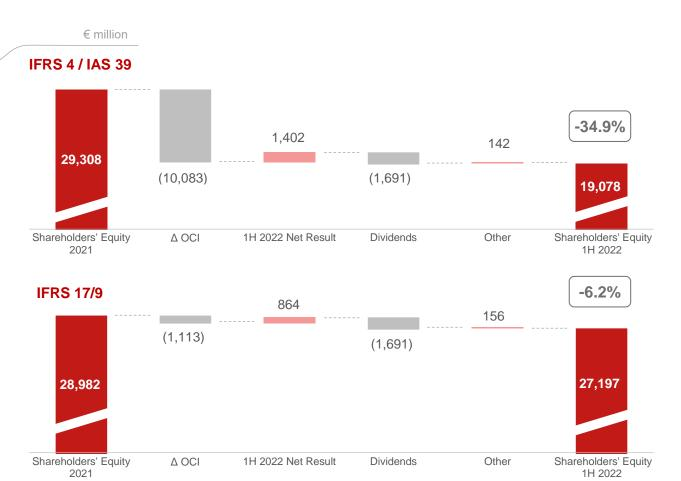
€ million

1H 2022	IFRS 4 / IAS 39 pro-forma	IFRS 17/9	Δ
Operating Result	3,099	2,907	(192)
Non Operating Investment Result	(165)	(578)	(412)
Net Other Non Operating Expenses	(237)	(218)	18
Non Operating Holding Expenses	(307)	(304)	4
Non Operating Result	(710)	(1,100)	(390)
Earnings before Taxes	2,389	1,808	(582)
Income Taxes	(837)	(722)	115
Result of Discontinued Operations	25	(98)	(123)
Minorities	(175)	(123)	52
Adjusted Net Result	1,402	1,448	46
Adjusted EPS (€)	0.89	0.92	+0.03
Net Result	1,402	864	(538)

- The Non Operating Result under IFRS 17 is lower, primarily reflecting the negative mark-to-market valuation of asset at FVTPL on nonparticipating businesses and shareholders funds
- Tax rate stood at 40.0%, higher by 5.8 p.p. compared to IFRS 4, mainly due to higher non-deductible losses from Non Operating assets at FVTPL
- Adjusted Net Result neutralizes the impact, net of taxes and minorities, of the profit & loss on assets at FVTPL and hyperinflation effect



# SHAREHOLDERS' EQUITY ROLLFORWARD



- Shareholders' Equity IFRS 17/9 reflects more closely the underlying economics (considering both assets and liabilities valuation)
- For Life business, the impact of economic variances is substantially absorbed by the CSM, while in P&C the reduction of claims provisions due to the increase of interest rate is recognised in OCI, together with the related unrealised losses on assets



# **BACKUP**

# RECONCILIATION BETWEEN REPORTED IFRS 4 / IAS 39 AND PRO-FORMA FIGURES

€ million

1H 2022	IFRS 4 / IAS 39 reported	Application of IFRS 5 for Cattolica JVs	IFRS 4 / IAS 39 pro-forma
Operating Result	3,140	(41)	3,099
Life	1,689	(31)	1,658
P&C	1,294	(10)	1,284
Asset & Wealth Management	503	-	503
Holding & Other businesses	121	-	121
Consolidation Adjustments	(467)	-	(467)
Non Operating Result	(713)	4	(710)
Earnings Before Taxes	2,427	(37)	2,389
Income Taxes	(850)	13	(837)
Result of Discontinued Operations	0	25	25
Minorities	(175)	-	(175)
Net Result	1,402	-	1,402
Adjusted Net Result	1,402	-	1,402



# **IFRS 17/9 GLOSSARY**

Contractual Service Margin	CSM	Insurance liability representing the unearned future profits from the in-force business
Combined ratio	CoR	Profitability indicator of the P&C segment. Numerator: insurance service expenses (total incurred claims and insurance expenses), other operating income and expenses, the result of reinsurance held. Denominator: insurance contract revenues (gross of reinsurance held)
Fair Value Through Profit and Loss	FVTPL	Fair Value with unrealized gains and losses reported in the P&L
General Measurement Model	GMM	Default measurement model for all contracts without direct participation features
Liability for Incurred Claims	LIC	Liabilities related to incurred claims
New Business Value	NBV	Expected value created by new insurance and investment contracts issued over the reporting period. Calculated as the sum of following items (net of taxes, minorities and cost of external reinsurance): New Business CSM, including potential loss component, short-term business under PAA, investment contracts falling under IFRS 9, look-through profits emerging outside of Life (mostly related to fees paid to internal asset managers)
Premium Allocation Approach	PAA	Simplified measurement model for contracts with short-term duration, or contracts tested as eligible according with a non-significant variability in the fulfilment cash flows during coverage
Risk Adjustment	RA	Insurance liability component to reflect the compensation for bearing the uncertainty on the amount and timing of the cash flows that arises from non-financial risk
Variable Fee Approach	VFA	Measurement model for contracts with direct participation features



## **DISCLAIMER**

Certain of the statements contained herein are statements of future expectations and other forward-looking statements.

These expectations are based on management's current views and assumptions and involve known and unknown risks and uncertainties.

The user of such information should recognise that actual results, performance or events may differ materially from such expectations because they relate to future events and circumstances which are beyond our control including, among other things, general economic and sector conditions.

Neither **Assicurazioni Generali SpA** nor any of its affiliates, directors, officers employees or agents owe any duty of care towards any user of the information provided herein nor any obligation to update any forward-looking information contained in this document.

The manager charged with preparing the company's financial reports, Cristiano Borean, declares, pursuant to paragraph 2 of article 154-bis of the Consolidated Law on Financial Intermediation, that the accounting information contained in this presentation corresponds to document results, books and accounts records.



# **CONTACTS**

#### Assicurazioni Generali

Piazza Duca degli Abruzzi 2 34132 Trieste, Italy Fax: +39 040 671338 e-mail: ir@generali.com

#### generali.com

Rodolfo Svara

+39 040 671823

Investor & ESG Relations

rodolfo.svara@generali.com

#### **Fabio Cleva**

Group Head of Investor & Rating Agency Relations

fabio.cleva@generali.com +39 331 6137250

#### 100 001 0101200

#### **Martina Vono**

**Investor Relations** 

martina.vono@generali.com +39 040 671548

#### **Stefano Burrino**

**Investor Relations** 

stefano.burrino@generali.com +39 040 671202

#### **Emanuele Marciante**

Credit & Rating Agency Relations

emanuele.marciante@generali.com +39 040 671347

#### Marta Porczynska

**Event Coordinator** 

marta.porczynska@generali.com +39 040 671402

#### Anna Jagiello

Event Coordinator anna.jagiello@generali.com +39 040 671571



